The international platform of Ludwig-Maximilians University's Center for Economic Studies and the Ifo Institute





The Pareto-Frontier in a Simple Mirrleesian Model of Income Taxation

Felix J. Bierbrauer Pierre C. Boyer

CESIFO WORKING PAPER NO. 4399 CATEGORY 1: PUBLIC FINANCE SEPTEMBER 2013

An electronic version of the paper may be downloaded • from the SSRN website: www.SSRN.com • from the RePEc website: www.RePEc.org • from the CESifo website: www.CESifo-group.org/wp

CESifo Center for Economic Studies & Ifo Institute

The Pareto-Frontier in a Simple Mirrleesian Model of Income Taxation

Abstract

We characterize the Pareto-frontier in a simple Mirrleesian model of income taxation. We show how the second-best frontier which incorporates incentive constraints due to private information on productive abilities relates to the first-best frontier which takes only resource constraints into account. In particular, we argue that the second-best frontier can be interpreted as a Laffer-curve. We also use this second-best frontier for a comparative statics analysis of how optimal income tax rates vary with the degree of inequity aversion, and for a characterization of optimal public-good provision. We show that a more inequity averse policy maker chooses tax schedules that are more redistributive and involve higher marginal tax rates, while simultaneously providing less public good.

JEL-Code: H210, H410, D820.

Keywords: optimal income taxation, Laffer-curve, public-good provision.

Felix J. Bierbrauer CMR – Center for Macroeconomic Research University of Cologne Albert-Magnus Platz Germany – 50923 Cologne bierbrauer@wiso.uni-koeln.de Pierre C. Boyer University of Mannheim Department of Economics 68131 Mannheim Germany pierre.boyer@uni-mannheim.de

August 15, 2013

We thank Etienne Lehmann and the two anonymous referees for very helpful comments. We benefited from conversations with Georges Casamatta, Martin Hellwig, Jean Hindriks, and Georg von Heusinger as well as from discussions with participants at the Workshop in Economics of Taxation at the ENS Cachan. The second author gratefully acknowledges the European Science Foundation research networking programme Public Goods, Public Projects, Externalities, the Max Planck Institute for Research on Collective Goods, and the Collaborative Research Center 884 for financial support.

1 Introduction

In this paper we characterize the set of Pareto-efficient allocations in a simple version of the Mirrlees (1971) model of optimal nonlinear income taxation. We consider an economy where there are two types of individuals who differ in their productive abilities. Individuals have a linear effort cost, so that an individual's marginal cost of contributing to the economy's output is low if the individual is high-skilled and high if the individual is low-skilled.¹ We obtain the following results.

First, we show how the second-best Pareto-frontier compares to the first-best Pareto-frontier in a model in which information about productive abilities is publicly observed. The first-best frontier is linear and there is neither a maximal, nor a minimal utility level for high-skilled or low-skilled individuals. With the second-best Pareto-frontier, by contrast, such maxima and minima exist. Moreover, we show that each point on the second-best Pareto-frontier is associated with a marginal income tax rate for low-skilled individuals, and a marginal income tax rate for high-skilled individuals. Both marginal tax rates are shown to be non-decreasing functions of the utility of the low-skilled individuals.

The fact that there is a minimum of utility for the high-skilled individuals implies that the second-best frontier is similar to a Laffer-curve: if the high-skilled individuals' utility level fell below the minimal level, then an increase in their utility level would also make the lowskilled individuals better off. Moreover, the minimal utility level of the high-skilled individuals is associated with maximal marginal income tax rates. Having a minimal utility level for the high-skilled individuals is hence akin to the possibility, known from models of linear income taxation – see, e.g., Sheshinski (1972), or Hellwig (1986) – that if the income tax rate is very high, then a decrease of the income tax rate will lead to an increase of tax revenue.

Second, we use the Pareto-frontier to characterize an optimal income tax. The frontier makes it possible to characterize an optimal income tax in a straightforward way: given a social welfare function, one simply chooses an optimal point on the frontier. This is an optimization problem, the solution of which can be characterized by a first-order condition, which is shown to be both necessary and sufficient for welfare-maximization.² Moreover, we conduct a comparative statics analysis: an increase in inequity aversion – more formally, an increase of the weight on the low-skilled individuals' utility in the social welfare function – is shown to be associated with an increase of the marginal tax rate of the high-skilled individuals, and with an increase of the marginal tax rate of the high-skilled individuals.³

Third, we use the Pareto-frontier to characterize the optimal level of public-good provision. As an extension, we assume that individuals derive utility from the provision of a public good and solve for an optimal scheme of income taxation and public-good provision. Once more, the Pareto-frontier enables us to characterize the optimal policy via the first order conditions of an unconstrained optimization problem. Again, we show that these first-order conditions are not

¹For an analysis of optimal utilitarian income taxation with linear effort costs, see Weymark (1986*a*, 1987).

 $^{^{2}}$ The literature on optimal income taxation mostly focusses on necessary conditions. Our simple setup enables us to show sufficiency also.

 $^{^{3}}$ For a model of linear income taxation, a similar comparative statics analysis can be found in Hellwig (1986).

only necessary but also sufficient.⁴ Again, we undertake a comparative statics exercise and find that an increase in inequity aversion is, ceteris paribus, associated with a lower public-goods provision level.

Thus, a main finding of this paper is that an increase in inequity aversion has different implications for redistributive income taxation and public-goods provision. It implies that there are more direct income transfers from high-skilled to low-skilled individuals and also higher marginal tax rates. However, it also implies that there is less public-goods provision. The reason for this last observation is that low-skilled individuals suffer more from the higher taxes that are needed in order to finance increased public-goods provision. A more inequity-averse policy maker attaches more weight to this and, therefore opts for a smaller public-goods provision level.

This present paper's characterization of the Pareto-frontier will prove useful for applications. A one-to-one mapping between Pareto-efficient income tax schedules and points on the Pareto-frontier makes it possible to circumvent the solution of constrained optimization problems. This property has been useful for the characterization of optimal tax and expenditure policies in Bierbrauer (forthcoming). Moreover, a complete characterization of the Pareto-frontier is necessary for any political economy treatment of nonlinear income taxation. If the policy maker's objective function is an endogenous object due to political competition, then one cannot a priori limit attention to tax schedules that would be chosen by an inequity-averse policy maker. Bierbrauer and Boyer (2013) substantiate this assertion, and show that a political equilibrium may give rise tax policies that are Pareto-efficient, but involve redistribution from the low-skilled to the high-skilled.

This paper complements work by Weymark (1986*a*, 1987) who provides a comparative statics analysis of optimal income taxes, under the maintained assumption that the policy maker's objective is to redistribute resources from high-skilled to low-skilled individuals. Our work does not rely on such an assumption, but characterizes the whole set of Pareto-efficient allocations. Our comparative static results therefore apply to all efficient income tax schedules, and not just to the subset that is relevant if the policy is chosen by an inequity-averse policy maker. Stiglitz (1982, 1987) also contains some results about Pareto-efficient income tax schedules. This work, however, neither contains a complete characterization of the Pareto-frontier, nor comparative statics results. A detailed overview of previous results on the Pareto-frontier in models of income taxation can be found in Boadway and Keen (2000).⁵

The remainder is organized as follows. Section 2 specifies the environment. The Pareto-frontier is derived in Section 3. Section 4 contains the characterization of an optimal income tax system, and Section 5 extends the model so as to include an optimal decision on public-good provision. The last section concludes. All proofs are relegated to an Appendix.

 $^{^{4}}$ Necessary conditions have previously been derived, for instance, by Boadway and Keen (1993), Sandmo (1998), or Gahvari (2006).

⁵See also, for recent developments, Boadway and Cuff and Marchand (2000), Boone and Bovenberg (2007), Boadway and Jacquet (2008), and Simula (2010).

2 The Environment

An individual *i* has utility function $U_i = u(c_i) - l_i$, where c_i is consumption of private good and l_i denotes hours worked by individual i.⁶ The function u(.) satisfies u'(.) > 0, u''(.) < 0, and $\lim_{c\to 0} u'(c) = \infty$, and $\lim_{c\to\infty} u'(c) = 0$. Individuals differ in their productive abilities. Each individual has a skill parameter w_i , where $w_i \in \{w_L, w_H\}$ with $0 < w_L < w_H$. There is a continuum of individuals of mass 1. The share of individuals in the population with a high skill level is commonly known and denoted by f_H . Let $f_L = 1 - f_H$. We assume in the following that $1 \ge f_H \frac{w_H}{w_L}$.⁷

Output can produced according to two constant returns to scale technologies. If an individual with productivity $w_t, t \in \{L, H\}$, works for one hour, this yields w_t units of output. We denote the output that is provided by individual *i* in the following by y_i , where $y_i = w_i l_i$. We can hence write an individual's utility function also as $U_i = u(c_i) - \frac{y_i}{w_i}$. Individuals have private information on their skills and also on the hours that they work. However, how much output an individual provides and how much the individual consumes are both observable. An allocation consists of a consumption-output combination for productive individuals, (c_H, y_H) , and a consumption-output combination for less productive individuals, (c_L, y_L) .

Our analysis does not incorporate upper and lower bounds on the hours that individuals can work, and the output they can produce. Obviously, we cannot justify this as being realistic. However, this approach makes the differences between a first-best and a second-best analysis very transparent. As will become clear, the presence of incentive constraints endogenously generates upper and lower bounds on the productive effort of individuals, even if there is no physical constraint at all.

We use a mechanism design approach to study the Mirrleesian income tax problem; that is, instead of assuming that individuals are confronted with an income tax schedule T that relates their pre-tax-income, y, to their after-tax income, c, and then choose y and c in a utilitymaximizing way, we focus immediately on the set of allocations (c_L, y_L, c_H, y_H) that permit a decentralization via some income tax schedule. As is well-known (see, e.g., Guesnerie (1995)), an allocation can be reached via an income tax schedule if and only if it is *feasible* and *incentive compatible*. Feasibility requires that

$$f_H y_H + f_L y_L = r + f_H c_H + f_L c_L , (1)$$

where r is an exogenous revenue requirement. Incentive compatibility holds provided that

$$u(c_H) - \frac{y_H}{w_H} \ge u(c_L) - \frac{y_L}{w_H} , \qquad (2)$$

⁶A similar Pareto-frontier could be derived with preferences that are quasi-linear in consumption. We model preferences that are quasi-linear in leisure because this is the simplest specification that fulfills the assumptions in Hellwig (2007)'s general treatment of the normative approach to optimal income taxation.

⁷This assumption simplifies the exposition. For the optimization problems studied in the Appendix, it implies that non-negativity constraints on individual consumption levels may be safely ignored, see the proof of Proposition 1 in the Appendix. For the same reason, we do not impose non-negativity constraints on income. These constraints can be shown to be slack if there is an exogenous level of government consumption that is sufficiently high. For further discussion of non-negativity constraints see Weymark (1986b, 1987), Boadway and Cuff and Marchand (2000), and Boone and Bovenberg (2007).

and

$$u(c_L) - \frac{y_L}{w_L} \ge u(c_H) - \frac{y_H}{w_L} .$$

$$\tag{3}$$

An allocation is said to be *admissible* if it is feasible and incentive compatible.

3 The Pareto-Frontier

An allocation (c_L, y_L, c_H, y_H) is said to be Pareto-efficient if it is admissible and there is no admissible allocation $(\tilde{c}_L, \tilde{y}_L, \tilde{c}_H, \tilde{y}_H)$ such that $u(\tilde{c}_H) - \frac{\tilde{y}_H}{w_H} \ge u(c_H) - \frac{y_H}{w_H}$ and $u(\tilde{c}_L) - \frac{\tilde{y}_L}{w_L} \ge u(c_L) - \frac{y_L}{w_L}$, with at least one of these inequalities being strict.

To characterize the set of Pareto-efficient allocations, we study a family of optimization problems, which depend on two parameters, namely the revenue requirement r, and a given utility level for the low-skilled individuals,

$$u(c_L) - \frac{y_L}{w_L} = v_L \ . \tag{4}$$

Given r and v_L , we denote the set of admissible allocations satisfying (4) by $\mathcal{A}(v_L, r)$. We can now define the value function $V_H : (v_L, r) \mapsto V_H(v_L, r)$ of the following optimization problem:

$$V_H(v_L, r) := \max u(c_H) - \frac{y_H}{w_H}$$
 s.t. $(c_L, y_L, c_H, y_H) \in \mathcal{A}(v_L, r)$. (5)

For given r, we identify the second-best Pareto-frontier with the range of V_H so that $V_{H1} < 0$, where V_{Hj} denotes the derivative of the function V_H with respect to its j^{th} argument.

Proposition 1 For given r, the function V_H has the following properties:

- I. There exist numbers $\underline{v}_L(r)$ and $\overline{v}_L(r)$ so that $V_{H1} < 0$ if and only if $v_L \in [\underline{v}_L(r), \overline{v}_L(r)]$.
- II. There exist numbers $v_L^1(r)$, and $v_L^2(r)$ with $\underline{v}_L(r) < v_L^1(r) < v_L^2(r) < \overline{v}_L(r)$, so that:
 - (a) For $v_L \in [\underline{v}_L(r), v_L^1(r)]$, the low-skilled individuals' incentive constraint (3) is binding, $V_{H11} < 0$, $\lim_{v_L \to \underline{v}_L(r)} |V_{H1}| = 0$ and $\lim_{v_L \to v_L^1(r)} |V_{H1}| = \frac{f_L w_L}{f_H w_H}$.
 - (b) For $v_L \in [v_L^1(r), v_L^2(r)]$, no incentive constraint is binding. Moreover, $V_{H11} = 0$, and $|V_{H1}| = \frac{f_L w_L}{f_H w_H}$.
 - (c) For $v_L \in]v_L^2(r), \overline{v}_L(r)]$, the high-skilled individuals' incentive constraint (2) is binding, $V_{H11} < 0, \lim_{v_L \to v_L^2(r)} |V_{H1}| = \frac{f_L w_L}{f_H w_H}$, and $\lim_{v_L \to \overline{v}_L(r)} |V_{H1}| = \infty$.

The Proposition shows that along the second-best Pareto-frontier there are maximal utility levels for both low-skilled and high-skilled individuals.⁸ For $v_L < \underline{v}_L(r)$, or $v_L > \underline{v}_L(r)$, the function V_H is increasing in v_L , which is incompatible with Pareto-optimality. Part II shows that the Paretofrontier can be divided into three segments:⁹ for low values of v_L , the low-skilled individuals'

 $^{^8{\}rm This}$ result is also presented in Boadway and Keen (2000).

⁹The observation that at most one of the two incentive compatibility constraints is binding has been made in Stiglitz (1982).

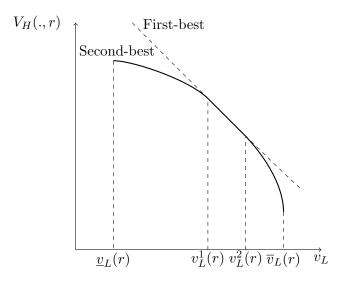


Figure 1: Pareto-Frontiers.

incentive constraint is binding, and for high values of v_L , the high-skilled individuals' incentive constraint is binding. Moreover, there is a range of intermediate values of v_L so that neither the low-skilled individuals' nor the high-skilled individuals' incentive constraint is binding. Hence, in this range the second-best Pareto-frontier coincides with the first-best Pareto-frontier, which does not account for incentive compatibility constraints.¹⁰ The question which of the incentive constraints is binding is decisive for the curvature of the Pareto-frontier. It is strictly concave only if one of the incentive constraints is binding and linear otherwise. Moreover, the function V_H is shown to satisfy the Inada-conditions

$$\lim_{v_L \to \underline{v}_L(r)} |V_{H1}| = 0 \quad \text{and} \quad \lim_{v_L \to \overline{v}_L(r)} |V_{H1}| = \infty .$$
(6)

In the Mirrleesian model of income taxation utility is no longer perfectly transferable between high-skilled and low-skilled individuals which is reflected in the shape of the second-best Paretofrontier. The first-best Pareto-frontier is based on the assumption that skill levels are publicly observable so that incentive compatibility constraints can be ignored. As soon as one of the incentive constraints is binding, the second-best frontier is strictly concave, whereas the firstbest frontier is linear.¹¹ The second-best and first-best Pareto-frontiers are depicted in Figure 1. In this graph, and in all similar graphs below, the scales of the vertical and the horizontal axes are not identical. The incentive compatibility constraints imply that a high-skilled individuals realizes a higher payoff than the low-skilled individual, for every point on the Pareto-frontier.

We now turn to the marginal income tax rates that are associated with any given point on the Pareto-frontier. To any point on the frontier corresponds the allocation

$$a(v_L, r) = (c_L(v_L, r), y_L(v_L, r), c_H(v_L, r), y_H(v_L, r))$$

¹⁰A similar relationship between first-best and second-best frontiers can be found in Gevers and Wibaut (1995), also a complete characterization of the Pareto-frontiers is not derived in their paper.

¹¹As mentioned earlier, we proceed under the assumption that non-negativity constraints are not binding. The first-best frontier also has a segment where non-negativity constraints on income levels are binding. Over this range, the first-best frontier can also be shown to be concave.

which solves Problem (5). Following the literature, we interpret the difference between an individual's marginal rate of transformation between output y and consumption c, which equals 1 for each individual, and the individual's marginal rate of substitution, $\frac{1}{wu'(c)}$, as the marginal income tax rate that the individual faces.¹² With reference to the allocation $a(v_L, r)$, we therefore define the marginal tax rates for high-skilled and low-skilled individuals, respectively, as follows:

$$au_H(v_L, r) := 1 - \frac{1}{w_H u'(c_H(v_L, r))}$$
 and $au_L(v_L, r) := 1 - \frac{1}{w_L u'(c_L(v_L, r))}$

Proposition 2 Both marginal tax rates are non-decreasing functions of v_L . We also have that $\tau_H(v_L, r) \leq 0$ and that $\tau_L(v_L, r) \geq 0$, for all v_L and r. More specifically,

- (a) For $v_L \in [\underline{v}_L(r), v_L^1(r)], \tau_H < 0, \tau_{H1} > 0, and \tau_L = 0.$
- (b) For $v_L \in [v_L^1(r), v_L^2(r)], \tau_H = 0$, and $\tau_L = 0$.
- (c) For $v_L \in [v_L^2(r), \overline{v}_L(r)], \tau_H = 0, \tau_L > 0, and \tau_{L1} > 0.$

According to Proposition 2,¹³ both the sign and the comparative statics properties of the marginal income tax rates depend on which incentive constraint is binding. If the low-skilled are very badly off, their incentive constraint is binding, which implies an upward distortion of labor supply for the high-skilled, $\tau_H < 0$, and no distortionary taxation of low-skilled labour, $\tau_L = 0$. Moreover, as the low-skilled are made better off, the upward distortion of high-skilled labour supply becomes smaller and smaller, so that $\tau_{H1} > 0$. In the range where no incentive constraint binds, there are no distortions at all, i.e. both marginal tax rates are equal to 0. Finally, if the low-skilled individuals' utility level is very high, and the high-skilled individuals' utility level very low, the high-skilled individuals' incentive constraint is binding. This yields a downward distortion of the supply of low-skilled labor, $\tau_L > 0$, and no distortion of high-skilled labor supply, $\tau_H = 0$. Moreover, the downward distortion gets more severe as we make the low-skilled individuals even better off, $\tau_{L1} > 0$.

The second-best Pareto-frontier is akin to a Laffer-curve in that it indicates what marginal tax rates are compatible with efficiency. The typical Laffer-consideration identifies efficiency with an ability to generate tax revenues, so that a tax system is inefficient if higher revenues can be generated with lower tax rates. In contrast, we work with a notion of Pareto-efficiency under conditions of asymmetric information. However, the conclusions that emerge are similar: the increased demand for tax revenues in the conventional Laffer-analysis, corresponds in our model to an increased concern for the low-skilled individuals' well being. This goes hand in hand with an increase of marginal tax rates. However, there is a pair of maximal tax rates so that a further increase would fail to channel more resources to the low-skilled.

¹²This interpretation is based on the first-order condition of the utility maximization problem that individuals face when confronted with an income tax schedule T: choose c and y in order to maximize $u(c) - \frac{y}{w}$ subject to the constraint c = y - T(y). The first order condition is $T'(y) = 1 - \frac{1}{wu'(c)}$.

¹³The signs of the marginal tax rates for the different parts of the Pareto-frontier were first derived in Stiglitz (1982).

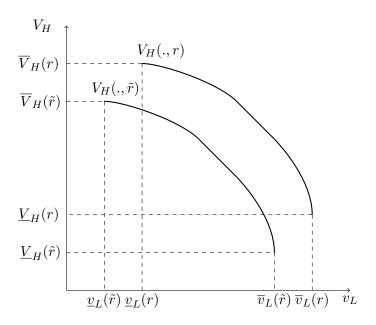


Figure 2: Second-Best Pareto-Frontiers with $r < \tilde{r}$.

To complete our characterization of the Pareto-frontier, the following proposition documents the consequences of a change in the exogenous revenue requirement r.

Proposition 3 The maximal and minimal utility levels of the low-skilled individuals \underline{v}_L and \overline{v}_L , and the maximal and minimal utility levels of the high-skilled individuals \underline{V}_H and \overline{V}_H , are strictly decreasing functions of r, where, for any r, we define $\underline{V}_H(r) := V_H(\overline{v}_L(r), r)$ and $\overline{V}_H(r) := V_H(\underline{v}_L(r), r)$.

An increase in the revenue requirement r yields to a crowding out of utility-possibilities, i.e., if r goes up then the range of possible utility levels for the low-skilled individuals shifts to the left and the range of possible utility levels for the high-skilled individuals shifts downwards; see Figure 2.

4 Optimal Income Taxation

For a given revenue requirement r, we can use the Pareto-frontier in order to characterize a welfare-maximizing income tax system by the solution to following maximization problem, $\max_{v_L} g_H V_H(v_L, r) + g_L v_L$, where g_H and $g_L = 1 - g_H$ are, respectively, the welfare weights on the utility levels of the high-skilled and the low-skilled individuals. We have shown that V_H is a strictly decreasing and globally concave function of v_L , which satisfies the Inada-conditions. Consequently, the following first order condition is both necessary and sufficient for a welfaremaximizing choice of v_L ,

$$V_{H1} = -\frac{g_L}{g_H} \,. \tag{7}$$

The solution to this optimization problem is illustrated in Figure 3 as a tangency condition. The downward sloping line which touches the Pareto-frontier at the point v_L^* is a social indifference curve with slope $-\frac{g_L}{g_H}$.

Given this point on the frontier, we can use Proposition 2 to determine implications for marginal income tax rates. In particular, we can do a comparative statics analysis so as to check what an increased concern for the low-skilled – i.e., an increase of g_L , so that the social indifference curves become steeper – implies for marginal income tax rates. If we increase g_L , then this leads to an increase of the welfare-maximizing utility level of the low-skilled individuals, v_L^* . By Proposition 2, the implications for marginal tax rates depend on which incentive constraints are binding.

As is well-known,¹⁴ the optimal utilitarian allocation with $g_L = f_L$ and $g_H = f_H$ is such that the high-skilled individuals' incentive constraint is binding. If, starting from this point on the Pareto-frontier, we increase the utility of the low-skilled, v_L , the associated change in consumption levels and output requirements is such that the marginal tax rate of the highskilled individuals does not change, i.e., we still have "no distortion at the top". At the same time, the "downward distortion" of low-skilled labor supply becomes more severe; that is, the marginal income taxes for the low-skilled go up. If instead, we decrease the utility of the low-skilled, the effect on marginal tax rates depends on how much we reduce v_L . A small reduction will again leave the high-skilled individuals' marginal tax rate unchanged, but reduce the downward distortions for the low-skilled individuals. Eventually, the downward distortion completely disappears and we are in the region of the Pareto-frontier in which no incentive constraint binds. In this region, there are no distortions and small changes in v_L have no impact on marginal tax rates. However, if we decrease v_L substantially, we eventually reach the region of the Pareto-frontier so that the low-skilled individuals' incentive compatibility constraint is binding. This is associated with upward distortions in the supply of high-skilled labor (negative marginal tax rates) and no distortions in the supply of low-skilled labor (zero marginal tax rates). Moreover, the lower the utility level of the low-skilled, the more severe is the upward distortion for the high-skilled individuals.

5 Optimal Public-Good Provision

We now consider an extended version of our model, so as to endogenize the revenue requirement r. More specifically, we assume that there is a public good q which can be produced at a cost r(q), where we assume that the cost function $r(\cdot)$ satisfies r'(.) > 0, and r''(.) > 0. We assume that the preferences of type t-individuals, $t \in \{L, H\}$, are now given by $\theta_t q + u(c) - \frac{y}{w_t}$, where θ_t is a parameter which equals the marginal utility from public-good provision for individuals of type $t \in \{L, H\}$. For this extended model, a welfare-maximizing policy solves the following problem

$$\max_{v_L,q} g_H(\theta_H q + V_H(v_L, r(q))) + g_L(\theta_L q + v_L).$$
(8)

¹⁴See, for instance, Weymark (1987) for a proof.

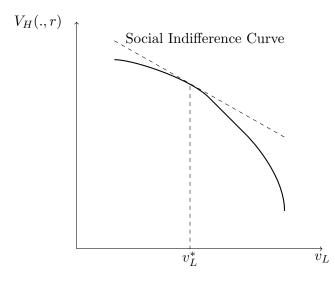


Figure 3: Second-Best Pareto-Frontier and Social Indifference Curve.

Proposition 4 A pair (v_L^*, q^*) solves the policy problem in (8) if and only if it satisfies condition (7) and

$$g_H \theta_H + g_L \theta_L = -g_H V_{H2} r' . (9)$$

The optimality condition in (9) is a version of the Samuelson rule which characterizes the optimal public-good provision level by the requirement that the marginal welfare gain from increased public-good provision, $g_H \ \theta_H + g_L \ \theta_L$, must be equal to the welfare loss due to the resulting increase of the revenue requirement $-g_H \ V_{H2} \ r'$. According to Proposition 4, this condition, in conjunction with the optimality condition (7) for v_L , is both necessary and sufficient for the characterization of a welfare-maximizing policy.

Proposition 4 can be used for a comparative statics analysis of optimal public-goods provision with respect to the policy maker's degree of inequity aversion. In the Appendix we show that $V_{H2} = \frac{V_{H1}}{w_L} - \frac{1}{w_H}$, see Lemma 12. If this expression is used together with condition (7) to substitute for V_{H2} in (9), we obtain the following formulation of the Samuleson rule,

$$r' = \frac{g_H \theta_H + g_L \theta_L}{\frac{g_H}{w_H} + \frac{g_L}{w_L}} \,. \tag{10}$$

This equation states that the marginal cost of public-goods provision is equal to the ratio of the marginal welfare gain from increased public-good provision, and the marginal welfare loss from increased output provision. Note that a marginal increase of y_L implies a welfare loss of $\frac{g_L}{w_L}$, and that a marginal increase of y_H implies a welfare loss of $\frac{g_H}{w_H}$.

If we assume that individuals differ only in their disutility of productive effort and set $\bar{\theta} := \theta_L = \theta_H$, then, upon using that $g_L + g_H = 1$, we may rewrite this expression as

$$r' = \frac{\bar{\theta}}{\frac{1}{w_H} + g_L(\frac{1}{w_L} - \frac{1}{w_H})} \,. \tag{11}$$

Now, it is easily verified that an increased concern for the well-being of the low-skilled implies a lower public-goods provision level. Thus, we find that a policy maker who cares more for the well-being of low-skilled individuals provides less public goods. The reason is that such a policy maker attaches more weight to the low-skilled individuals' larger utility loss from having to provide the funds that are needed to pay for the public good.¹⁵

6 Concluding Remarks

This paper has provided a complete analytical characterization of efficient tax and expenditure policies in a simple Mirrleesian model of optimal income taxation. This made it possible to undertake a rigorous comparative statics analysis of optimal policies with respect to the policy maker's degree of inequity aversion. We find that a larger concern for the well-being of lowskilled individuals goes together with larger direct income transfers from high-skilled to lowskilled individuals and with higher marginal income tax rates. At the same time, however, there is a decreased supply of public goods.

References

- Bierbrauer, F.J. (2009). Optimal income taxation and public good provision with endogenous interest groups. *Journal of Public Economic Theory*, 11: 311–342.
- Bierbrauer, F.J. (forthcoming). Optimal tax and expenditure policy with aggregate uncertainty. American Economic Journal: Microeconomics.
- Bierbrauer, F.J. and Boyer, P.C. (2013). Political competition and Mirrleesian income taxation: A first pass. *Journal of Public Economics*, 103:1–14.
- Boadway, R., Cuff, K. and Marchand, M. (2000). Optimal income taxation with quasi-linear preferences revisited. *Journal of Public Economic Theory*, 2:435–460.
- Boadway, R. and Jacquet, L. (2008). Optimal marginal and average income taxation under maximin. Journal of Economic Theory, 143:425–441.
- Boadway, R. and Keen, M. (1993). Public goods, self-selection and optimal income taxation. International Economic Review, 34:463–478.
- Boadway, R. and Keen, M. (2000). Redistribution. *Handbook of Income Distribution*, eds Atkinson, A.B. and Bourguignon, F..

¹⁵We conjecture that a similar comparative statics result would hold under the assumption that preferences are additively separable, but not necessarily quasi-linear. For such a model, Proposition 1 in Bierbrauer (2009) shows that, under an optimal income tax, an increase of the government's revenue requirement yields a larger utility loss for the low-skilled individuals. Ceteris paribus, the low-skilled are therefore less likely to benefit from public-goods provision. A welfare-maximizer with a larger concern for the low-skilled will hence opt for a smaller public-goods provision level. Relative to the analysis of this paper, Bierbrauer (2009) is incomplete because it is concerned only with necessary conditions for an optimal tax and expenditure policy.

- Boone, J. and Bovenberg, L. (2007). The simple economics of bunching: Optimal taxation with quasi-linear preferences. *Journal of Public Economic Theory*, 9:89–105.
- Gahvari, F. (2006). On the marginal costs of public funds and the optimal provision of public goods. *Journal of Public Economics*, 90:1251–1262.
- Gevers, L. and Wibaut, S. (1995). Private information and the shape of the redistribution frontier. In Basu, K., Pattanaik, P. and Suzumura, K., editors, *Choice, Welfare, and Development*. Clarendon Press, Oxford.
- Guesnerie, R. (1995). A Contribution to the Pure Theory of Taxation. Cambridge University Press.
- Hellwig, M. (1986). The optimal linear income tax revisited. *Journal of Public Economics*, 31:163–179.
- Hellwig, M. (2007). A Contribution to the Theory of Optimal Utilitarian Income Taxation. Journal of Public Economics, 91:1449–1477.
- Mirrlees, J. (1971). An exploration in the theory of optimum income taxation. *Review of Economic Studies*, 38:175–208.
- Sandmo, A. (1998). Redistribution and the marginal cost of public funds. Journal of Public Economics, 70:365–382.
- Sheshinski, E. (1972). The optimal linear income-tax. Review of Economic Studies, 39:297–302.
- Simula, L. (2010). Optimal nonlinear income tax and nonlinear pricing. Social Choice and Welfare, 35:199–220.
- Stiglitz, J. (1982). Self-selection and Pareto-efficient taxation. Journal of Public Economics, 17:213–240.
- Stiglitz, J. (1987). Pareto-efficient and optimal taxation and the new new welfare economics. In Auerbach, A. and Feldstein, M., editors, *Handbook of Public Economics*. North-Holland, Amsterdam.
- Weymark, J. (1986a). A reduced-form optimal nonlinear income tax problem. Journal of Public Economics, 30:199–217.
- Weymark, J. (1986b). Bunching Properties of Optimal Nonlinear Income Taxes. Social Choice and Welfare, 3:213–232.
- Weymark, J. (1987). Comparative static properties of optimal nonlinear income taxes. *Econo*metrica, 55:1165–1185.

Appendix

Proof of Proposition 1

Step 1: We show that the Pareto-frontier can be divided into a part in which only the lowskilled individuals' incentive constraint is binding, a part in which no incentive constraint is binding, and a part in which only the high-skilled individuals' incentive constraint is binding.

Lemma 1 If an allocation is Pareto-efficient, then at most one of the constraints (2) and (3) is binding.

Proof Suppose that both incentive constraints are binding. This implies that the given allocation must involve pooling, i.e., $y_L = y_H$ and $c_L = c_H$. To see this, add the two binding incentive constraints in order to obtain $y_H = y_L$. Obviously, incentive compatibility then also requires that $c_H = c_L$. To complete the proof, we show that it is possible to Pareto-improve upon an allocation that involves pooling. Consider an allocation with $y := y_L = y_H$ and $c := c_L = c_H$. The budget constraint implies that y = c + r. This pooling allocation is Pareto-dominated by the "laissez-faire" allocation which gives to each type of household the bundle that solves $\max_{c_i,y_i} u(c_i) - \frac{y_i}{w_i}$ s.t. $y_i = c_i + r$. By a standard revealed preferences argument, the laissez-faire allocation. Moreover, it is easy to verify that the laissez-faire allocation satisfies $y_L < y_H$ and $c_L < c_H$. Hence the high-skilled or the low-skilled choose a consumption-output combination that differs from the initial bundle (c, y) and a re thereby made strictly better off. Finally, note that the laissez-faire allocation is feasible.

Lemma 2 There are Pareto-efficient allocations so that neither the high-skilled individuals' incentive constraint (2) nor the low-skilled individuals' incentive constraint (3) is binding.

Proof It follows from the first fundamental theorem of welfare economics that the laissez-faire allocation, defined formally in the proof of Lemma 1, is, in a first-best sense, Pareto-efficient. Since the laissez-faire allocation is such that the high-skilled individuals' incentive constraint (2) and the low-skilled individuals' incentive constraint (3) are satisfied, it is also second-best Pareto-efficient. The Lemma now follows from the observation that, at the laissez-faire allocation, both incentive constraints hold as strict inequalities. \Box

Lemma 3 There are Pareto-efficient allocations so that the high-skilled individuals' incentive constraint (2) is binding and there are Pareto-efficient allocations so that the low-skilled individuals' incentive constraint (3) is binding.

Proof The arguments in the proofs of Lemmas 1 and 2 imply that the laissez-faire allocation is Pareto-efficient and is such that both incentive constraints are slack. This implies that there

is a neighborhood V_L^{lf} of the laissez-faire allocation so that $v_L \in V_L^{lf}$ implies that

$$V_H(v_L, r) := \max \quad u(c_H) - \frac{y_H}{w_H} \quad \text{s.t.} \quad u(c_L) - \frac{y_L}{w_L} = v_L, f_H y_H + f_L y_L = r + f_H c_H + f_L c_L.$$
(12)

The solution to this optimization problem can be conveniently characterized using a Lagrangean approach. This yields the following results: the consumption levels $c_L(v_L, r)$ and $c_H(v_L, r)$ satisfy the following first order conditions,

$$u'(c_H(v_L, r)) = \frac{1}{w_H}$$
 and $u'(c_L(v_L, r)) = \frac{1}{w_L}$. (13)

The low-skilled individuals output requirement then follows from

$$u(c_L(v_L, r)) - \frac{y_L(v_L, r)}{w_L} = v_L .$$
(14)

Given that $c_L(v_L, r)$, $c_H(v_L, r)$ and $y_L(v_L, r)$ are determined by (13) and (14), the high-skilled individuals' output requirement follows from

$$f_H y_H(v_L, r) + f_L y_L(v_L, r) = r + f_H c_H(v_L, r) + f_L c_L(v_L, r) .$$
(15)

Equations (13)-(15) can be used to undertake a comparative static exercise of the allocation

$$a(v_L, r) = (c_L(v_L, r), y_L(v_L, r), c_H(v_l, r), y_H(v_L, r))$$
.

with respect to v_L . This yields the following observations:

$$c_{L1} = c_{H1} = 0, \quad y_{L1} = -w_L < 0, \quad y_{H1} = \frac{f_L}{f_H} w_L > 0.$$
 (16)

Consequently, if we start from an allocation with $v_L \in V_L^{lf}$, which has slack in both incentive constraints, a marginal change of v_L has the following consequences: (i) For the low-skilled individuals, we have that

$$\frac{d}{dv_L} \left[\left(u(c_L(v_L, r)) - \frac{y_L(v_L, r)}{w_L} \right) - \left(u(c_H(v_L, r)) - \frac{y_H(v_L, r)}{w_L} \right) \right] = 1 + \frac{f_L}{f_H} > 0 \; .$$

This implies that, if starting from $v_L \in V_L^{lf}$, we decrease v_L , this reduces the slack in the low-skilled individuals' incentive constraint in a linear way. Hence, we eventually reach an allocation where the low-skilled individuals' incentive constraint is binding. This proves the second statement in Lemma 3.

(ii) For the high-skilled individuals, we have that

$$\frac{d}{dv_L} \left[\left(u(c_H(v_L, r)) - \frac{y_H(v_L, r)}{w_H} \right) - \left(u(c_L(v_L, r)) - \frac{y_L(v_L, r)}{w_H} \right) \right] = -\frac{w_L}{w_H} \left(1 + \frac{f_L}{f_H} \right) < 0.$$

Hence, if starting from $v_L \in V_L^{lf}$, we increase v_L , this reduces the slack in the high-skilled individuals' incentive constraint in a linear way. Hence, we eventually reach an allocation where

the high-skilled individuals' incentive constraint is binding. This proves the first statement in Lemma 3.

Step 2: We characterize the Pareto-frontier in the region where the high-skilled individuals' incentive constraint (2) is binding.

Lemma 4 A solution $a(v_L, r) = (c_L(v_L, r), y_L(v_L, r), c_H(v_L, r), y_H(v_L, r))$ of Problem (5) which is such that the constraint (2) is binding can be characterized by the following system of equations. The consumption-level of the high-skilled individuals satisfies

$$u'(c_H(v_L, r)) = \frac{1}{w_H} .$$
(17)

Given $c_H(v_L, r)$, $c_L(v_L, r)$ is implicitly characterized by the equation

$$f_H \frac{w_H}{w_L} u(c_H(v_L, r)) + \left(1 - f_H \frac{w_H}{w_L}\right) u(c_L(v_L, r)) - \frac{r + f_H c_H(v_L, r) + f_L c_L(v_L, r)}{w_L} = v_L .$$
(18)

Given $c_L(v_L, r)$ and $c_H(v_L, r)$ the output requirements $y_L(v_L, r)$ and $y_H(v_L, r)$ are determined, respectively, as

$$y_L(v_L, r) = r + f_H c_H(v_L, r) + f_L c_L(v_L, r) - f_H w_H(u(c_H(v_L, r)) - u(c_L(v_L, r))) , \qquad (19)$$

and

$$y_H(v_L, r) = r + f_H c_H(v_L, r) + f_L c_L(v_L, r) + f_L w_H(u(c_H(v_L, r)) - u(c_L(v_L, r))) .$$
(20)

Finally, the slope of the Pareto-frontier satisfies

$$V_{H1}(v_L, r) = -\frac{f_L w_L(u'(c_L(v_L, r)) - \frac{1}{w_H})}{f_L - (w_L - f_H w_H)u'(c_L(v_L, r))}.$$
(21)

Proof We can use the fact that the constraint (2) is binding, and the resource constraint (1) to solve for $y_L(v_L, r)$ and $y_H(v_L, r)$, respectively, as functions of $c_L(v_L, r)$ and $c_H(v_L, r)$. This yields equations (19) and (20). We write the utility level of high-skilled and low-skilled individuals, respectively, as functions c_L and c_H . This yields the indirect utility functions

$$U_H(c_L, c_H) := u(c_H) - \frac{y_H}{w_H} = f_H u(c_H) + f_L u(c_L) - \frac{r + f_H c_H + f_L c_L}{w_H} ,$$

and

$$U_L(c_L, c_H) := u(c_L) - \frac{y_L}{w_L} = f_H \frac{w_H}{w_L} u(c_H) + \left(1 - f_H \frac{w_H}{w_L}\right) u(c_L) - \frac{r + f_H c_H + f_L c_L}{w_L}$$

The Pareto-problem can now be stated as follows: choose (c_L, c_H) in order to maximize $U_H(c_L, c_H)$ subject to the constraint that $U_L(c_L, c_H) = v_L$. Note that this constraint is equivalent to equation (18) in Lemma 4. Using a Lagrangean approach, the solution $(c_L^*(v_L), c_H^*(v_L))$ to this problem can be characterized by the first-order conditions with respect to c_H and c_L . These first order conditions can, respectively, be written as

$$u'(c_H) = \frac{1}{w_H} \, ;$$

which proves equation (17) in Lemma 4, and

$$\gamma = \frac{f_L w_L(u'(c_L) - \frac{1}{w_H})}{f_L - (w_L - f_H w_H)u'(c_L)};$$

where the Lagrange-multiplier γ is defined in such a way that

$$\gamma = -\frac{d}{dv_L} U_H(c_L^*(v_L), c_H^*(v_L)) ,$$

which proves (21) in Lemma 4.

Lemma 5 Let V_L^H be defined by the property that $v_L \in V_L^H$ if and only if the solution $a(v_L, r) = (c_L(v_L, r), y_L(v_L, r), c_H(v_L, r), y_H(v_L, r))$ of Problem (5) is such that the high-skilled individuals' incentive constraint (2) is binding. For $v_L \in V_L^H$, we have that

$$c_{L1} < 0, \ c_{H1} = 0 \quad and \quad V_{H11} < 0 \ .$$

$$(22)$$

Proof It follows immediately from equation (17) that $c_{H1} = 0$. We now seek to show that $c_{L1} < 0$. Observe first that $c_L(v_L, r) < c_H(v_L, r)$. To see this, note that equations (19) and (20) imply that $y_H(v_L, r) > y_L(v_L, r)$. Since the high-skilled individuals' incentive constraint is binding, $u(c_H) - \frac{y_H}{w_H} = u(c_L) - \frac{y_L}{w_H}$, we must have $c_L(v_L, r) < c_H(v_L, r)$. Since $u'(c_H) = \frac{1}{w_H}$, by (17) this implies in particular that $u'(c_L) > \frac{1}{w_H}$. Hence, the numerator of the fraction on the left-hand side of (21) is positive. Along the Pareto-frontier it must be that $V_{H1} < 0$, so that the denominator of this fraction is also positive, i.e.,

$$f_L - (w_L - f_H w_H) u'(c_L(v_L, r)) > 0.$$
(23)

Using that $c_{H1} = 0$, we can use equation (18) to obtain

$$c_{L1} = -\frac{w_L}{f_L - (w_L - f_H w_H)u'(c_L)} < 0.$$
(24)

Finally, (21) can be used to obtain

$$V_{H11} = -\frac{f_L w_L (1 - \frac{w_L}{w_H}) u''(c_L) c_{L1}}{(f_L - (w_L - f_H w_H) u'(c_L))^2} < 0.$$
⁽²⁵⁾

Lemma 6 The set V_L^H has a maximal element, denoted by \overline{v}_L . Moreover, $\lim_{v_L \to \overline{v}_L} |V_{H1}| = \infty$.

Proof The maximal element of V_L^H is given as

$$\overline{v}_L = \max_{c_L, c_H} U_L(c_L, c_H) \;,$$

where U_L is the indirect utility function defined in the proof of Lemma 4. The first-order conditions of this problem are both necessary and sufficient since the function U_L can be shown to be negative-definite under our assumption that $1 \ge f_H \frac{w_H}{w_L}$. The following first-order condition characterizes $c_L(\overline{v}_L, r)$,

$$f_L - (w_L - f_H w_H) u'(c_L(\overline{v}_L, r)) = 0.$$

Since $c_{L1} < 0$, we have that $f_L - (w_L - f_H w_H) u'(c_L(v_L, r))$ converges from above to 0, as v_L converges to \overline{v}_L . This observation in conjunction with equation (22) in Lemma 4 implies that $\lim_{v_L \to \overline{v}_L} |V_{H1}| = \infty$.

Lemma 7 The set V_L^H has a minimal element, denoted by v_L^2 . Moreover, $\lim_{v_L \to v_L^2} |V_{H1}| = \frac{f_L w_L}{f_H w_H}$.

Proof We have shown in the proof of Lemma 3, that if we start from an allocation so that no incentive constraint is binding and increase v_L we eventually reach the region where the high-skilled individuals' incentive constraint is binding. The utility level v_L^2 marks the boundary of these two regions. The corresponding allocation is characterized by the equations $u'(c_H(v_L^2, r)) = \frac{1}{w_H}$, $u'(c_L(v_L^2, r)) = \frac{1}{w_L}$ as well as by (19) and (20). Plugging $u'(c_L(v_L^2, r)) = \frac{1}{w_L}$ into (21) yields, $|V_{H1}| = \frac{f_L w_L}{f_H w_H}$.

Step 3: We characterize the Pareto-frontier in the region where no incentive constraint is binding. The characterization of a Pareto-efficient in this region is given in the proof of Lemma 3. In particular, using this characterization we obtain:

$$V_{H1} = \frac{\partial}{\partial v_L} \left[u(c_H(v_L, r)) - \frac{y_H(v_L, r)}{w_H} \right] = -\frac{f_L w_L}{f_H w_H}$$

Step 4: We characterize the Pareto-frontier in the region where the low-skilled individuals' incentive constraint (3) is binding. This follows from similar arguments as in Step 2. We therefore only state the analog versions of Lemmas 4-7, without giving a formal proof.

Lemma 8 A solution $a(v_L, r) = (c_L(v_L, r), y_L(v_L, r), c_H(v_L, r), y_H(v_L, r))$ of Problem (5) which is such that the constraint (3) is binding can be characterized by the following system of equations. The consumption-level of the low-skilled individuals satisfies

$$u'(c_L(v_L, r)) = \frac{1}{w_L} .$$
(26)

Given $c_L(v_L, r)$, $c_H(v_L, r)$ is implicitly characterized by

$$f_L u(c_L(v_L, r)) + f_H u(c_H(v_L, r)) - \frac{r + f_H c_H(v_L, r) + f_L c_L(v_L, r)}{w_L} = v_L .$$
(27)

Given $c_L(v_L, r)$ and $c_H(v_L, r)$ the output requirements $y_L(v_L, r)$ and $y_H(v_L, r)$ are determined, respectively, as

$$y_L(v_L, r) = r + f_H c_H(v_L, r) + f_L c_L(v_L, r) - f_H w_L(u(c_H(v_L, r))) - u(c_L(v_L, r))), \qquad (28)$$

and

$$y_H(v_L, r) = r + f_H c_H(v_L, r) + f_L c_L(v_L, r) + f_L w_L(u(c_H(v_L, r))) - u(c_L(v_L, r))) .$$
⁽²⁹⁾

Finally, the slope of the Pareto-frontier satisfies

$$V_{H1}(v_L, r) = -\frac{(1 - f_L \frac{w_L}{w_H})u'(c_H(v_L, r)) - \frac{f_H}{w_H}}{f_H(\frac{1}{w_L} - u'(c_H(v_L, r)))}.$$
(30)

Lemma 9 Let V_H^H be defined by the property that $v_L \in V_H^H$ if and only if the solution $a(v_L, r) = (c_L(v_L, r), y_L(v_L, r), c_H(v_L, r), y_H(v_L, r))$ of Problem (5) is such that the low-skilled individuals' incentive constraint (3) is binding. For $v_L \in V_H^H$ we have that,

$$c_{L1} = 0, \ c_{H1} = \frac{1}{f_H(u'(c_H) - \frac{1}{w_L})} < 0 \quad and \quad V_{H11} = -\frac{c_{H1}u''(c_H)(\frac{1}{w_L} - \frac{1}{w_H})}{f_H(\frac{1}{w_L} - u'(c_H))^2} < 0.$$
(31)

Lemma 10 The set V_H^H has a minimal element, denoted by \underline{v}_L . Moreover, $\lim_{v_L \to \underline{v}_L} |V_{H1}| = 0$.

Lemma 11 The set V_H^H has a maximal element, denoted by v_L^1 . Moreover, $\lim_{v_L \to v_L^1} |V_{H1}| = \frac{f_L w_L}{f_H w_H}$.

Proof of Proposition 2

(a): It follows from the definition of marginal tax rates, equation (26) in Lemma 8, and the fact that $c_{L1} = 0$ in Lemma 9 that $\tau_L = \tau_{L1} = 0$. The facts that $c_{H1} < 0$ in Lemma 9, and that $u'(c_H(v_L^1, r)) = \frac{1}{w_H}$, imply that $\tau_H < 0$, for all $v_L \in [\underline{v}_L, v_L^1]$. Moreover, $c_{H1} < 0$ also implies that $\tau_{H1} > 0$.

(b): This follows immediately from the definition of marginal tax rates and the observation, in the proof of Lemma 3, that $u'(c_H(v_L, r)) = \frac{1}{w_H}$ and that $u'(c_L(v_L, r)) = \frac{1}{w_L}$, whenever v_L is such that no incentive constraint is binding.

(c): It follows from the definition of marginal tax rates, equation (17) in Lemma 4, and the fact that $c_{H1} = 0$ in Lemma 5 that $\tau_H = \tau_{H1} = 0$. The facts that $c_{L1} < 0$ in Lemma 5, and that $u'(c_L(v_L^2, r)) = \frac{1}{w_L}$, see the arguments in the proof of Lemma 7, imply that $\tau_L > 0$, for all $v_L \in [v_L^2, \overline{v}_L]$. Moreover, $c_{L1} < 0$ also implies that $\tau_{L1} > 0$.

Proof of Proposition 3

We prove our claim for the maximal utility level of the low-skilled \overline{v}_L and the minimal utility level of the high-skilled \underline{V}_H . The proof for \underline{v}_L and \overline{V}_H follows from a symmetric argument.

In the proof of Proposition 1 we have shown that $c_L(\overline{v}_L(r), r)$ and $c_H(\overline{v}_L(r), r)$ do not depend on r: Recall that $c_H(\overline{v}_L(r), r)$ satisfies $u'(c_H(\overline{v}_L(r), r) = \frac{1}{w_H})$, as shown in Lemma 4, and that $c_L(\overline{v}_L(r), r)$ satisfies $f_L - (w_L - f_H w_H) u'(c_L(\overline{v}_L(r), r)) = 0$ as shown in the proof of Lemma 6. Hence,

$$\frac{d}{dr}c_L(\overline{v}_L(r),r) = \frac{d}{dr}c_H(\overline{v}_L(r),r) = 0.$$
(32)

To establish that \overline{v}_L and \underline{V}_H are decreasing functions of r it therefore suffices to show that $y_L(\overline{v}_L(r), r)$ and $y_H(\overline{v}_L(r), r)$ are both increasing functions of r. Using using equations (19) and (20), see Lemma 4, and equation (32) we obtain:

$$\frac{d}{dr}y_L(\overline{v}_L(r),r) = \frac{d}{dr}y_H(\overline{v}_L(r),r) = 1.$$
(33)

Proof of Proposition 4

We seek to show that the first order conditions (7) and (9) are sufficient for an optimal choice of v_L and q. To this end, we show that the Hessian of the function

$$W(v_L, q) = g_H(\theta_H \ q + V_H(v_L, r(q))) + g_L(\theta_L \ q + v_L) ,$$

which we henceforth denote by

$$H = \begin{pmatrix} g_H V_{H11} & g_H V_{H21} r' \\ g_H V_{H21} r' & g_H \left(V_{H22} (r')^2 + V_{H2} r'' \right) \end{pmatrix}$$

is negative-definite. The following Lemma will prove useful for this purpose.

Lemma 12 The function V_H has the following properties

$$V_{H2} = \frac{V_{H1}}{w_L} - \frac{1}{w_H} , \qquad (34)$$

and

$$V_{H21} = \frac{V_{H11}}{w_L} \quad and \quad V_{H22} = \frac{V_{H11}}{w_L^2} .$$
 (35)

Proof To prove this Lemma, we note that a Pareto-efficient allocation $a(v_L, r)$ solves the Pareto-problem in (5). We can setup a Lagrangean for this problem and derive the following set of first order conditions, for the choice of y_H and y_L , respectively,

$$-\frac{1}{w_H} + \lambda f_H - \frac{\nu_H}{w_H} + \frac{\nu_L}{w_L} = 0 , \qquad (36)$$

and

$$\lambda f_L - \frac{\gamma}{w_L} + \frac{\nu_H}{w_H} - \frac{\nu_L}{w_L} = 0 , \qquad (37)$$

where λ is the strictly positive multiplier on the resource constraint, γ is the strictly positive multiplier on constraint $u(c_L) - \frac{y_L}{w_L} = v_L$, ν_L is the non-negative multiplier on the low-skilled

individuals' incentive constraint, and ν_H is the non-negative multiplier on the high-skilled individuals' incentive constraint. Upon adding the first-order conditions (36) and (37), we find that

$$\lambda = \frac{\gamma}{w_L} + \frac{1}{w_H} \,. \tag{38}$$

It follows from the properties of the Lagrangean multipliers that $\lambda = -V_{H2}$ and $\gamma = -V_{H1}$. Using these facts to substitute for λ and γ in (38) establishes that (34) holds true. Once (34) is established, the statements in (35) follow immediately.

Let $Q(x_1, x_2) = (x_1 x_2)H(x_1 x_2)^t$ be the quadratic form associated with the Hessian *H*. Upon using Lemma 12 to substitute $\frac{V_{H11}}{w_L}$ for V_{H21} , and $\frac{V_{H11}}{w_L^2}$ for V_{H22} , we compute

$$Q(x_1, x_2) = g_H V_{H11} \left(x_1 + \frac{r'}{w_L} x_2 \right)^2 + g_H V_{H2} r'' x_2^2 .$$

From Proposition 1, $V_{H11} \leq 0$ and $V_{H1} < 0$; together with (34) this implies that $V_{H2} < 0$. Finally, we have assumed that r'' > 0. Consequently, $Q(x_1, x_2) < 0$, whenever $(x_1, x_2) \neq 0$. This implies that H is negative-definite.